

Hub B Year 1 Home Learning

Week beg 19th April 2021

Reading

Lesson 1

Complete the following selfie using the image.



Selfie: Predicting



Can you predict what the book will be about by looking at the front cover?

Sentence stems:

I predict... because...

I think the book will be about... because...





Writing

Lesson 1

Take a look at the items below and think of the following questions:

What are they?

I think they are

Who do you think they belong to?

I think they belong to ... because...

What are they used for? How do you know this?

I think they are used for ... because...





Have a look at the front cover of our new core text,


What can you see?

What do you think might happen? Why do you think this?


I can see... which makes me think...

I predict...because...

I think...because I know...



Record your predictions in the table below



Lesson 3

Listen to the story by clicking the link below,

https://www.youtube.com/watch?v=ZqDswU0LdQ4





Reflect on your previous prediction you made, were you correct? How do you know?

My prediction was incorrect because I thought the character went diving to find his lost diary.

My prediction was incorrect because...
My prediction was correct because...

Lesson 4

Let's create a story map of Dougal's adventures.

https://www.youtube.com/watch?v=ZqDswU0LdQ4

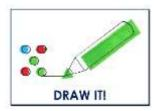
Re-watch the video and pause at 3:40.

Start by jotting down the key events from the story so far, Draw these key events, using arrows to show how the story flows. After you have finished your drawings, think about which time adverbs you could use to help you retell the story.





Lesson 5



To continue our story map, watch the rest of the story and pause when you get to 6:56.

https://www.youtube.com/watch?v=ZqDswU0LdQ4

Add in the rest of your story to your story map and remember to add in your time adverbs also!



Phonics

Lesson 1

Recap these sounds:

 $\mathbf{m} - \mathbf{m} \cup \mathbf{m}$ ea – t ea ey – k ey th – moth er u – h u g

Read these words: map mouth monkey

New sound: **mb**

Fit the correct word with the image: lamb thumb honeycomb







Read and write: What number of lambs can you see?

Record your own sentence using a word with the **mb** sound.

Lesson 2

Recap these sounds:

ss-hiss ou-sound wh-white oi-soil er-baker

Read these words: faster coin whisk sour

New sound: st

Fit the correct word with the image: listen whistle castle







Read and write: Can you listen to the whistle in the castle?

Record your own sentence using a word with the st sound.



Recap these sounds:

 $y-y\circ y\circ w-w\circ w$ th-throw wh-whole er-driver

Read these words: my why that whisper lighter

New sound: y(i)

Fit the correct word with the image: magnify sky cry









Read and write: The sky looks bright in July.

Record your own sentence using a word with the $\underline{\mathbf{y}}$ sound.

Lesson 4

Recap these sounds:

ea-pear ee-deep ch-chair oo-book

Read these words: sheep deal chop cook

New sound: se(z)

Fit the correct word with the image: nose cheese rose







Read and write: Please pause that noise

Record your own sentence using a word with the **se** sound.

Lesson 5

Recap all the new sounds. Check the images and previous sounds if you are unsure.

mb st y se

Recap reading and writing all the tricky words:

lamb climb listen whistle my by close nose



Maths

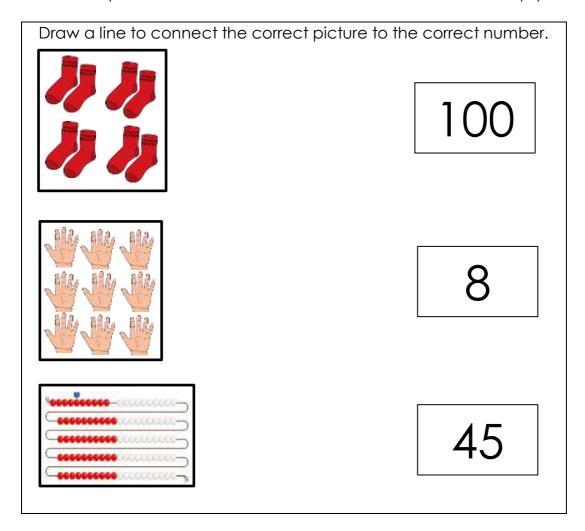
Lesson 1

LI: To identify equal groups.

Click on the YouTube link to sing along and practice counting in 2's, 5's and 10's.

https://www.youtube.com/watch?v=GvTcpfSnOMQ https://www.youtube.com/watch?v=EemjeA2Djjw https://www.youtube.com/watch?v=Ftati8iGQcs&list=PL34kTbST-mghsrBAxvCTNTfLTW6UvfqB

Now that you have practiced your times tables, draw a line, and match the correct number to the picture. Remember to count in 2's, 5's and 10's to help you.





LI: To make and add equal groups

Context: 2 times tables

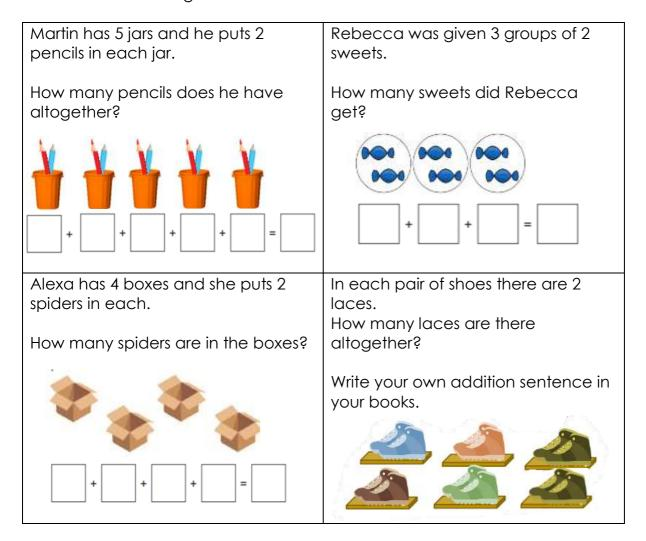
Watch the YouTube clip to practice counting in 2's.

https://www.youtube.com/watch?app=desktop&v=GvTcpfSnOMQ

Today we will use our prior learning of counting in 2's to identify the numbers for our repeated addition.

Complete the questions below by filling in the missing numbers.

- Read the question,
- identify how many groups of 2's is being added together,
- Fill in the missing boxes.





LI: To make and add equal groups

Context: 5 times tables

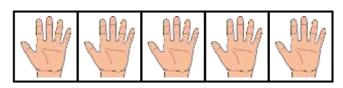
Watch the YouTube clip to practice counting in 5's.

https://www.youtube.com/watch?v=EemjeA2Djjw

Using our knowledge of repeated addition from yesterday's lesson we are now going to be making and adding equal groups of 5.

- Identify how many groups of 5's you have,
- Fill in the missing numbers of repeated addition,

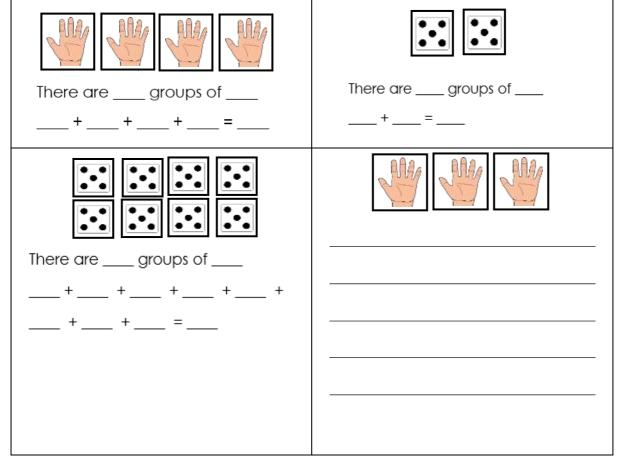
For example:




There are **5** groups of **5**

$$5 + 5 + 5 + 5 + 5 + 5 = 25$$

Have a go writing your own sentences on the last question.







LI: To make and add equal groups

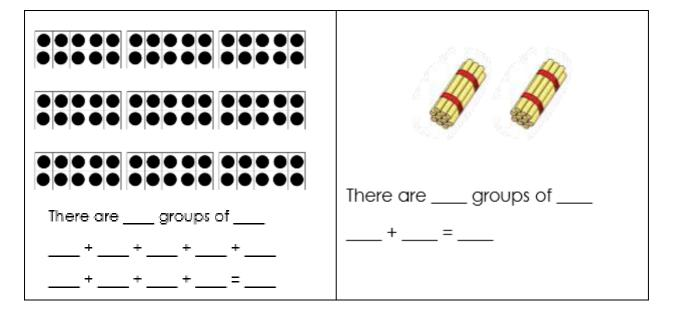
Context: 10 times tables

Watch the YouTube clip to practice counting in 10's.

https://www.youtube.com/watch?v=Ftati8iGQcs&list=PL34kTbST-mgh-srBAxvCTNTfLTW6UvfqB

Drawing on our knowledge of the 10 times table, repeated addition and making and adding equal groups, you need to complete the questions below.

- Identify how many groups of 5's you have,
- Fill in the missing numbers of repeated addition,





There are groups of	
++=	

LI: To represent multiplication

Context: Arrays

An array is a way of arranging things in <u>rows</u> and <u>columns</u>. When you buy things like a pack of cookies, a pack of toy cars, or even a carton of eggs, the items in the package are lined up to create an array. An array always has <u>rows</u> and <u>columns</u>.

ROW

The <u>rows</u> are the <u>horizontal</u> lines that go from left to right. The <u>columns</u> are the <u>vertical</u> lines that go from top to bottom.

Things that are arranged in an <u>array</u> create a rectangular shape or a square shape.

For today's lesson you need to:

- identify how many rows and columns there are (remember you can flip this number around)
- fill in the missing gaps of the repeated addition.

For example:



3 columns 2 rows 2 rows 3 columns 2 + 2 + 2 = 6

3 + 3 = 6



00000 00000	columns rows	rows columns	+++=
9000	columns rows	rows columns	
	columns rows	rows columns	

Science

LI: To recognise and identify different plants

Today you will be recognising and identify different plants to see what you already know. Look at the images below and answer the questions based on what you already know. Once you have answered them, look them up to see if you were correct.

Curriculum

LI: To identify the effects of human activity on the environment

For curriculum this term we are looking at our impact on the environment.

Click on <u>BBC iPlayer - Blue Planet II - Series 1: 7. Our Blue Planet</u> or type in the following link to watch Blue Planet II, episode 7. <u>https://www.bbc.co.uk/iplayer/episode/b09jbn5f/blue-planet-ii-series-1-7-our-blue-planet</u>



What did you notice about the animals in the ocean? What do you think caused the pollution in the ocean?

THE MG QUESTION



How are humans affecting the environment?

The animals in the ocean are trapped in plastic because....



ш		2	\sim	-	\sim	-	
п	ш		u	115			

RE

L.I: To explore Sikhism.

This half term we will be learning about Sikhism. Today we will explore Sikhism and find out different facts about the religion.

What do you already know about Sikhism?

Watch the video below and record 8 facts you have found out in the grid.

https://www.bbc.co.uk/bitesize/clips/zc34wmn

Fact 1	Fact 2	Fact 3	Fact 4	
Fact 5	Fact 6	Fact 7	Fact 8	
	1 4 5 1 5	146.7	1 451 5	

Record one key fact you have learnt about Sikhism.


I have learnt that...




Art LI: To research an artist

Today we are going to research and explore the cubism artwork of Pablo Picasso and Henri Matisse.

Look at the images below, what do you notice about the images?
Answer these questions based on what you can see from your observations and inspection of the images.





- Is the object that they have drawn or painted clear to see?
 The object is/is not clear because...
 I think it is...
- What shapes can you see?
 I can see...
- How have they used the shapes?
 They have used the shape... for...
- What colours have they used?
 They have used...









